

CNS-WHT-705

SPECIFICATION DATA SHEET

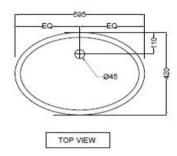
PRODUCT DETAILS							
Manufacturer :	Jaquar	Туре:	Under counter basin				
Range	Continental	Colour:	White				
Outlet	Horizontal	Material:	Ceramic - Vitreous China				
Technical Details:	ID of waste outlet hole 45 Ø+2 -1 mm	BOM doc.NO.	JSW/01/2018/0055				
	Horizontal distance between the Rowl edge and the center line of the waste outlet hole < 110 mm						

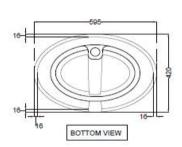
ARTICLE NAME: UNDER COUNTER BASIN

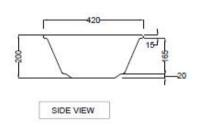




TECHNICAL DIMENSIONS







ALL DIMENSIONS ARE IN MM. (TOLERANCE ± 5 MM)

PRODUCT DIMENSIONS				USP			
Length (mm)	Width (mm)	Height (mm)	Net weight (kg)	Oval Shaped under counter with over flow hole cap, Anti germ glaz			
595	420	200	10.80	Oval Shaped dilder counter with over flow hole cap, Anti gerni glaze			
ACCESSORIES PROVIDED							
Over flow hole cap				ZPS-WHT-9012			
UC Screw(clamp)				ZPS-MST-FB06			
CARE AND CLEANING GUIDELINES							

- * Vitreous china sanitary ware products are fragile in nature and need to be handled with care (to avoid personal injury) at all times during its storage, handling, installation and use thereafter.
- ★ The product is heavy and it is recommended that two persons hold it while it is being fixed.
- \bigstar Carefully inspect the new product for damage before installation.
- ★ Risk of product damage. Over tightening may cause breakage or chipping of vitreous china.
- ★ Risk of external leakage. Do not lift or rock the bowl after placement.
- ★ Always test your cleaning solution on an inconspicuous area on the product before applying it to the entire surface.
- \bigstar Do not allow cleaners to sit or soak on the product.
- ★ Use a soft, dampened sponge or cloth to clean. Never use abrasive material like a bristle brush or scouring pad.
- ★ Wipe surfaces clean and rinse completely with water immediately after applying cleaners.
- ★ Clean Chrome, stainless steel surfaces once a week. Do not use cleaners containing chloride on chrome, stainless steel. If used, rinse the surface immediately to prevent corrosion.
- ★ Wherever chrome plating is used on the products, use only warm water to clean and then dry with a soft cloth.

CERTIFICATION

Compliance: IS 2556.4:2004, IS 2556.1:1994, BS EN 14688:2015

All technical dimensions are in accordance to British standards, Bureau of Indian Standards

All technical difficulty	ons are in accorda	iice to biitisii staiit	iai us, bui cau oi iliula	ii Stailuai us					
PACKAGING DETAIL				LOADING PALLET DETAIL					
Length (mm)	Width (mm)	Height (mm)	Gross Weight(kg)	Length (mm)	Width (mm)	Height (mm)	no of piec	es on pallet	
615	430	215	12.20	1140	1140	2285	į	52	
	P								
Prepared By		Controlled By		Verified By	Approved By				
Designer		Quality control		Product Manager	Sanitaryware Head				
Date									
Revision/Version 1				Plotter Updated on	otter Updated on Month 09-Jul Year 2018				