

SLS-WHT-6801 +SLS-WHT-6305

SPECIFICATION DATA SHEET

PRODUCT I	DETAILS

FRODUCT DETAILS							
Manufacturer :	Jaquar	Туре:	Wall Hung Basin with half Pedestal				
Range	Solo	Colour:	White				
Outlet	Horizontal	Material:	Ceramic - Vitreous China				
	Diameter of the tap hole 35Ø +2 -1 mm,	BOM doc.NO.	JSW/01/2018/0131	JSW/01/2018/0133			

Technical Details: ID of waste outlet hole 45 Ø+2 -1mm

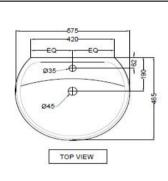
Horizontal distance between the center line of the tap hole and the center line of the waste outlet hole ≤ 130 mm

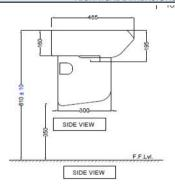
ARTICLE NAME: WALL HUNG BASIN

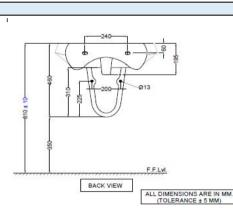




TECHNICAL DIMENSIONS







PRODUCT DIMENSIONS				USP			
Length (mm)	Width (mm)	Height (mm)	Net weight (kg)	With Tap Hole and over flow hole, anti germ glaze			
575	465	460	17.2	With Tap Hole and over now hole, and gerni glaze			
	ACCESSORIES PROVIDED						
Overflow hole Cap				ZPS-WHT-9012			
Rag bolt			•	ZPS-MST-RB03			
Pedestal Fixing Screws				ZPS-MST-FB05			
CARE AND CITATING CHIEF INTO							

CARE AND CLEANING GUIDELINES

- ★ Vitreous china sanitary ware products are fragile in nature and need to be handled with care (to avoid personal injury) at all times during its storage, handling, installation and use thereafter.
- \bigstar The product is heavy and it is recommended that two persons hold it while it is being fixed.
- \bigstar Carefully inspect the new product for damage before installation.
- \bigstar Risk of product damage. Over tightening may cause breakage or chipping of vitreous china.
- \bigstar Risk of external leakage. Do not lift or rock the bowl after placement.
- * Always test your cleaning solution on an inconspicuous area on the product before applying it to the entire surface.
- \bigstar Do not allow cleaners to sit or soak on the product.
- ★ Use a soft, dampened sponge or cloth to clean. Never use abrasive material like a bristle brush or scouring pad.
- $\bigstar \ \mbox{Wipe surfaces clean and rinse completely with water immediately after applying cleaners.}$
- ★ Clean Chrome, stainless steel surfaces once a week. Do not use cleaners containing chloride on chrome, stainless steel. If used, rinse the surface immediately to prevent corrosion.
- ★ Wherever chrome plating is used on the products, use only warm water to clean and then dry with a soft cloth.

CERTIFICATION

Compliance: IS 2556.4:2004, IS 2556.1:1994, BS EN 14688 :2015

All technical dimensions are in accordance to British standards, Bureau of Indian Standards

PACKAGING DETAIL			LOADING PALLET DETAIL				
Length (mm)	Width (mm)	Height (mm)	Gross Weight(kg)	Length (mm)	Width (mm)	Height (mm)	no of pieces on pallet
605	465	220	12.2	1140	1140	2285	52
320	250	315	5.5	1140	1140	2285	72





Prepared By		Controlled By		Verified By		Approved	Approved By	
Designer		Quality control		Product Manager		Sanitary	Sanitaryware Head	
Date								
Revision/Version	1			Plotter Updated on	Month	10-Jul	Year	2018