

SLS-WHT-6951J

SPECIFICATION DATA SHEET

PRODUCT DETAILS

Manufacturer :	Jaquar	Туре:	Wall hung WC (water closet)					
Range	Solo	Flush valves	Regular, Dual & I Flush advantages					
Colour:	White	Material:	Ceramic - Vitreous China					
Outlet	Vertical	BOM doc.NO.	JSW/12/2017/0123					

Internal diameter of inlet hole Ø 58 +2 -1 mm Technical Details: External diameter of outlet hole Ø 100 +5 -2 mm

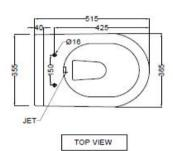
ARTICLE NAME: WALL HUNG WC

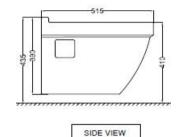


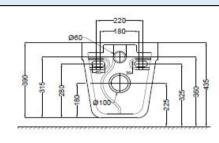




TECHNICAL DIMENSIONS







BACK VIEW

ALL DIMENSIONS ARE IN MM. (TOLERANCE ± 5 MM)

PRODUCT DIMENSIONS				USP				
Length (mm)	Width (mm)	Height (mm)	Net weight (kg)	December with the building allow and according to the				
365	515	390	22.90	Box rim with In-build jet , slim seat cove , Anti germ glaze				
ACCESSORIES PROVIDED								
PP soft Close Slim seat cover				SLS-WHT-6103SM				
Inlet & Outlet gasket				ZPS-WHT-GK01				
ACCESSORIES RECOMMENDED								
Rag bolt				ZPS-SNS-RB01 & ZPS-MST-RB02				
Concealed cistern model no				JCS-WHT-2400S,2400FS,2400WS				
PRODUCT DIMENSIONS								





2018

CARE AND CLEANING GUIDELINES

- * Vitreous china sanitary ware products are fragile in nature and need to be handled with care (to avoid personal injury) at all times during its storage, handling, installation and use thereafter.
- \bigstar The product is heavy and it is recommended that two persons hold it while it is being fixed.
- ★ Carefully inspect the new product for damage before installation.
- ★ Risk of product damage. Over tightening may cause breakage or chipping of vitreous china.
- ★ Risk of external leakage. Do not lift or rock the bowl after placement.
- * Always test your cleaning solution on an inconspicuous area on the product before applying it to the entire surface. ★ Do not allow cleaners to sit or soak on the product.
- ★ Use a soft, dampened sponge or cloth to clean. Never use abrasive material like a bristle brush or scouring pad.
- \bigstar Wipe surfaces clean and rinse completely with water immediately after applying cleaners.
- ★ Clean Chrome, stainless steel surfaces once a week. Do not use cleaners containing chloride on chrome, stainless steel. If used, rinse the surface immediately to prevent
- \bigstar Wherever chrome plating is used on the products, use only warm water to clean and then dry with a soft cloth.

CERTIFICATION

Compliance: IS 2556.2:2004, IS 2556.1:1994, EN 997:2012+A1

Revision/Version

All technical dimensions are in accordance to British standards, Bureau of Indian Standards										
PACKAGING DETAIL				LOADING PALLET DETAIL						
Length (mm)	Width (mm)	Height (mm)	Gross Weight(kg)	Length (mm)	Width (mm)	Height (mm)	No of pieces on pallet			
535	445	420	26.00	1140	1140	2285	16			
	J _P									
Prepared By		Controlled By		Verified By		Approved By				
Designer		Quality control		Product Manager		Sanitaryware Head				
Date										

Plotter Updated on Month

10-Jul

Year