

## SLS-WHT-6953UFBI

#### SPECIFICATION DATA SHEET

#### PRODUCT DETAILS

Manufacturer :	Jaquar	Туре:	Wall hung WC (water closet)					
Range	Solo	Flush valves	Regular, Dual & I Flush advantages					
Colour:	White	Material:	Ceramic - Vitreous China					
Outlet	Vertical	BOM doc.NO.	JSW/12/2017/0130A					

Technical Details: Internal diameter of inlet hole Ø 58 +2 -1 mm

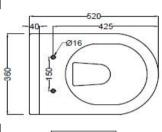
External diameter of outlet hole Ø 100 +5 -2 mm

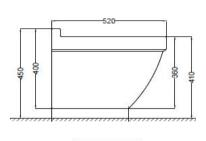
#### ARTICLE NAME: WALL HUNG WC

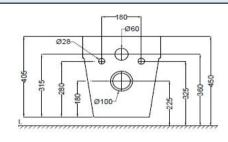




#### **TECHNICAL DIMENSIONS**







TOP VIEW

SIDE VIEW

BACK VIEW

ALL DIMENSIONS ARE IN MM. (TOLERANCE ± 5 MM)

PRODUCT DIMENSIONS				USP					
Length (mm)	Width (mm)	Height (mm)	Net weight (kg)	Rimless Bowl Design, Blind Installation, Water efficient 2.5/4.2 Ltr flushing, UF seat					
360	520	405	na	cover, Anti germ glazing. suitable for smaller bathrooms					
ACCESSORIES PROVIDED									
UF soft closing seat cover				SLS-WHT-6103UF					
Inlet & Outlet gasket				ZPS-WHT-GK01					
Fixing kit				FSS-WHT-1212					
Rag bolt				ZPS-MST-RB07					
ACCESSORIES RECOMMENDED									
Concealed cistern model no				JCS-WHT-2400S,2400FS,2400WS					





2018

### CARE AND CLEANING GUIDELINES

- ★ Vitreous china sanitary ware products are fragile in nature and need to be handled with care (to avoid personal injury) at all times during its storage, handling, installation and use thereafter.
- $\bigstar$  The product is heavy and it is recommended that two persons hold it while it is being fixed.
- $\bigstar$  Carefully inspect the new product for damage before installation.
- $\bigstar$  Risk of product damage. Over tightening may cause breakage or chipping of vitreous china.
- \* Risk of external leakage. Do not lift or rock the bowl after placement.
- ★ Always test your cleaning solution on an inconspicuous area on the product before applying it to the entire surface.
- $\bigstar$  Do not allow cleaners to sit or soak on the product.
- ★ Use a soft, dampened sponge or cloth to clean. Never use abrasive material like a bristle brush or scouring pad.
- ★ Wipe surfaces clean and rinse completely with water immediately after applying cleaners.
- ★ Clean Chrome, stainless steel surfaces once a week. Do not use cleaners containing chloride on chrome, stainless steel. If used, rinse the surface immediately to prevent corrosion.
- ★ Wherever chrome plating is used on the products, use only warm water to clean and then dry with a soft cloth.

#### CERTIFICATION

# Compliance: IS 2556.2:2004, IS 2556.1:1994, EN 997:2012+A1

Revision/Version

All technical dimensions are in accordance to British standards, Bureau of Indian Standards

PACKAGING DETAIL				LOADING PALLET DETAIL				
Length (mm)	Width (mm)	Height (mm)	Gross Weight(kg)	Length (mm)	Width (mm)	Height (mm)	No of pieces on pallet	
530	380	460	na	1140	1140	2285	16	
	T UP							
Prepared By		Controlled By		Verified By		Approved By		
Designer		Quality control		Product Manager		Sanitaryware Head		
Date								

Plotter Updated on Month

10-Jul

Year